# Technical Information **Dipfit CPA140**

Immersion assembly with flange connection for very demanding processes for the installation of 12 mm sensors



# Sensor holder with bayonet lock

#### Application

- Chemical industry, e.g. in
  - production of synthetic materials and dyes
  - production or pesticides and fertilizers
  - oil or wastewater separation
  - condensate treatment
- Power stations and incinerator plants, e.g. in
  - cooling water monitoring
  - flue gas cleaning
- Metal extraction and metal processing

#### Your benefits

- Simple installation and removal of the sensor holder thanks to bayonet lock technology
- Reliable sealing even in media containing solid particles
- Suitable for use at high pressures and temperatures
- Immersion depth from 500 to 2500 mm
- Integrated potential matching pin made of Alloy C4 or tantalum
- Reduced condensation thanks to breathable GORE-TEX® filter
- 3 slots for 12 mm sensors and cleaning head
- Chemical and ultrasonic cleaning can be easily retrofitted
- Variety of flange connections (DIN, ANSI, JIS) for flexible connection to the process

# Function and system design

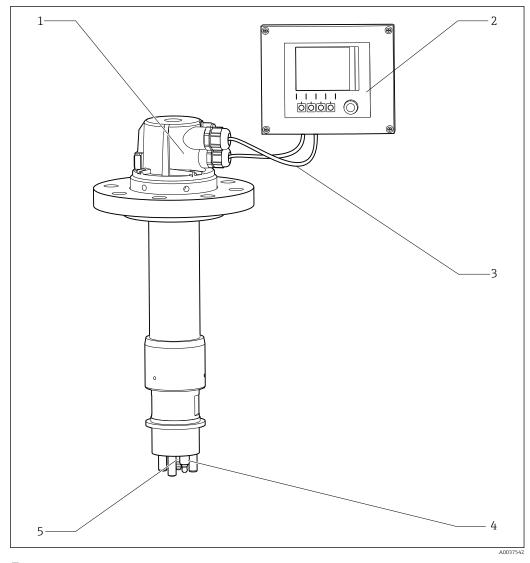
#### Measuring system

A complete measuring system comprises:

- Immersion assembly Dipfit CPA140
- 1-3 pH, ORP, pH/ORP combined sensors or temperature sensors (12 mm), e.g. CPS11D, CPS12D
- 1-3 measuring cables, e.g. CYK10 or CPK9
- Transmitter, e.g. Liquiline CM442

#### Optional:

Extension cable, e.g. CYK11



- $\blacksquare 1$  Example of a measuring system (process and process connections are not illustrated)
- 1 Immersion assembly Dipfit CPA140, here as PVDF version
- 2 Transmitter CM442
- 3 Sensor cable CYK10
- 4 pH sensor CPS11D
- 5 ORP sensor CPS12D

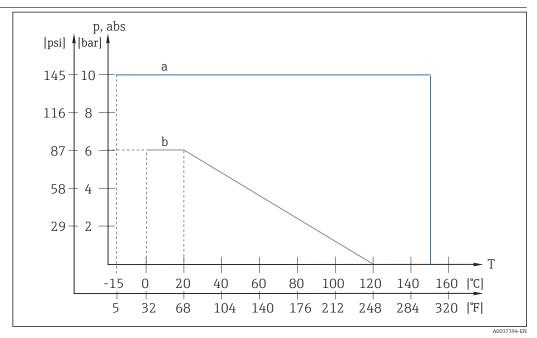
# **Environment**

Ambient temperature range	-10 to +70 °C (+10 to +160 °F)
Storage temperature	-10 to +70 °C (+10 to +160 °F)
Degree of protection	IP65

# **Process**

Process temperature	PVDF version	0 to 120 °C (32 to 250 °F)
	Stainless steel version	-15 to 150 °C (5 to 300 °F), for all seals except EPDM -15 to 140 °C (5 to 280 °F), for EPDM seal
Process pressure	PVDF version	Max. 6 bar (87 psi), absolute
	Stainless steel version	Max. 10 bar (145 psi), absolute

# Pressure-temperature ratings

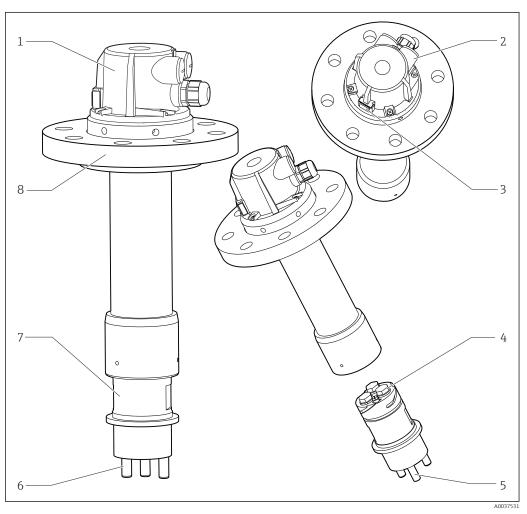


**■** 2 Pressure-temperature ratings

- a Stainless steel version
- a PVDF version

# Mechanical construction

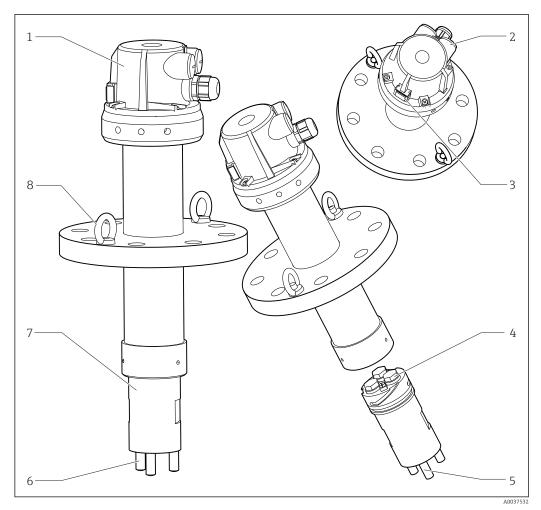
#### Design PVDF version



**₽** 3 PVDF version

- 1
- Assembly head Cable gland Pg 13.5 and 2x dummy plug Pg 16 2
- 3
- GORE-TEX® filter
  3 sensor slots for 120 mm sensors
- Potential matching pin
- 5 6 7
- Shock-protection stud Sensor holder with bayonet lock
- Lap joint flange, depending on version

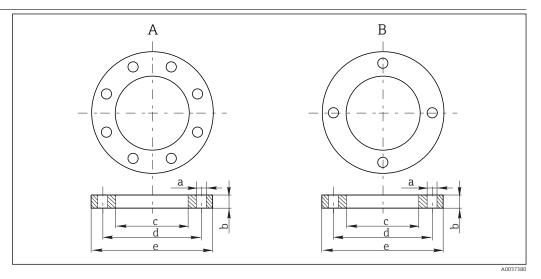
#### Stainless steel version



Stainless steel version

- 1 Assembly head
- Cable gland Pg 13.5 and 2x dummy plug Pg 16
- 3
- GORE-TEX® filter
  3 sensor slots for 120 mm sensors
- 5 Potential matching pin
- Shock-protection stud Sensor holder with bayonet lock
- $In stall at ion\ aids\ (screw-in\ lifting\ eyes)\ and\ fixed\ flange,\ depending\ on\ the\ version$

### Dimensions

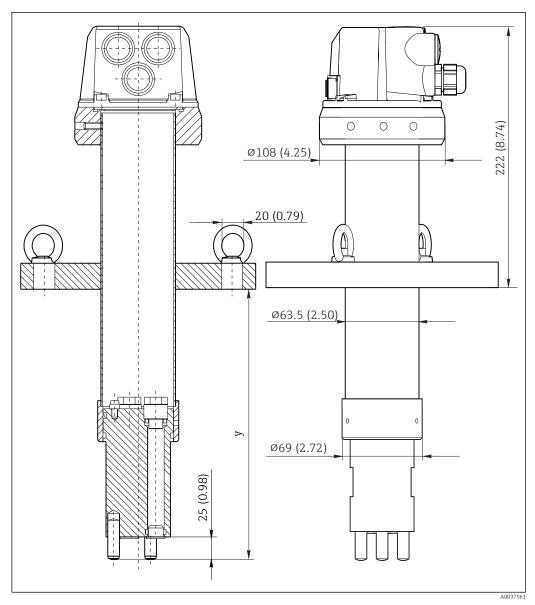


**₽** 5 Flange dimensions,  $\rightarrow$  Table

Stainless steel version PVDF version Α

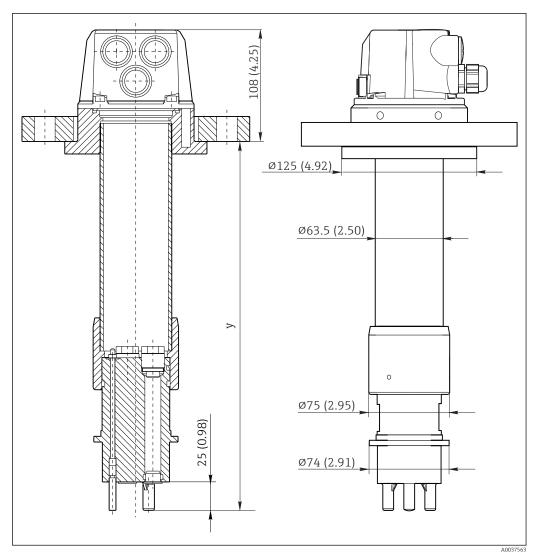
В

	Stainless steel assembly version			PVDF assembly version		
	DN80 PN16	ANSI 3" 150 lbs	JIS 10K 80A	DN80 PN16	ANSI 3" 150 lbs	JIS 10K 80A
a [mm (in)]	18 (0.71)	19 (0.75)	19 (0.75)	18 (0.71)	19 (0.75)	19 (0.75)
b [mm (in)]	20 (0.79)	23.8 (0.94)	18 (0.71)	22 (0.87)	22 (0.87)	18 (0.71)
c [mm (in)]	63.5 (2.50)	63.5 (2.50)	63.5 (2.50)	110 (4.33)	110 (4.33)	110 (4.33)
d [mm (in)]	160 (6.30)	152.4 (6.00)	150 (5.91)	160 (6.30)	152 (5.98)	150 (5.91)
e [mm (in)]	200 (7.87)	190.5 (7.50)	185 (7.28)	200 (7.87)	200 (7.87)	185 (7.28)
Screws	M16	M16	M16	M16	M16	M16
Bore holes	8	4	4	8	4	4



■ 6 Stainless steel version, dimensions in mm (in)

y Immersion depth,  $\rightarrow$  Configurator on product page



■ 7 PVDF version, dimensions in mm (in)

y Immersion depth,  $\rightarrow$  Configurator on product page

#### Weight

Depends on version (material, immersion depth):

PVDF 2.5 to 3.0 kg (5.5 to 6.6 lbs) Stainless steel 8.0 to 12.0 kg (17.6 to 26.5 lbs)

#### Materials

#### In contact with medium, depending on version $% \left\{ 1\right\} =\left\{ 1\right$

Immersion tube	PVDF / stainless steel 1.4404 (AISI 316L)
O-rings	EPDM / VITON / Chemraz / Fluoraz
Sensor holder	PVDF / stainless steel 1.4404 (AISI 316L)
Potential matching pin	Alloy C4 / tantalum / stainless steel 1.4401 (AISI 316)
Shock-protection stud	PVDF / stainless steel 1.4401 (AISI 316)
Dummy plug	PEEK

8

Not in contact with medium, depending on version

Assembly head	PP-GF 20
Lap joint flange	UP-GF / stainless steel 1.4404 (AISI 316L)
Installation aids 1)	Stainless steel 1.4301 (AISI 304)

Only for stainless steel version

#### **Process connections**

Depending on version:

- None
- Flange DN 80 / PN 16
- Flange ANSI 3" / 150 lbs
- Flange JIS 10K 80A

#### Cable glands

1 x Pq 13.5 and 2 x dummy plug Pq 16

#### Sensor mounting slots

3 x Pg 13.5

#### Immersion depth

Depending on version:

- 500 mm (19.7 in)
- 1000 mm (39.4 in)
- 1500 mm (59.1 in)
- 2000 mm (78.7 in)
- 2500 mm (98.4 in)

# Certificates and approvals

# Pressure Equipment Directive 2014/68/EU

The assembly has been manufactured according to good engineering practice as per Article 4, Paragraph 3 of the Pressure Equipment Directive 2014/68/EU and is therefore not required to bear the CE label.

#### Inspection certificate

A test certificate 3.1 in accordance with EN 10204 is supplied depending on the version ( $\rightarrow$  Product Configurator on the product page).

# Ordering information

#### Product page

#### www.endress.com/cpa140

#### **Product Configurator**

On the product page there is a **Configure** button to the right of the product image.

- 1. Click this button.
  - ► The Configurator opens in a separate window.
- 2. Select all the options to configure the device in line with your requirements.
  - ightharpoonup In this way, you receive a valid and complete order code for the device.
- 3. Export the order code as a PDF or Excel file. To do so, click the appropriate button on the right above the selection window.
- For many products you also have the option of downloading CAD or 2D drawings of the selected product version. Click the **CAD** tab for this and select the desired file type using picklists.

#### Scope of delivery

The scope of delivery comprises:

- Ordered version of assembly
- Operating Instructions

If you have any queries:

Please contact your supplier or local sales center.

#### Accessories

The following are the most important accessories available at the time this documentation was issued.

For accessories not listed here, please contact your Service or Sales Center.

#### Sensors (selection)

#### Orbisint CPS11D / CPS11

- pH sensor for process technology
- Optional SIL version for connecting to SIL transmitter
- With dirt-repellent PTFE diaphragm
- Product Configurator on the product page: www.endress.com/cps11d or www.endress.com/cps11



Technical Information TI00028C

#### Ceraliquid CPS41D / CPS41

- pH electrode with ceramic junction and KCl liquid electrolyte
- Product Configurator on the product page: www.endress.com/cps41d or www.endress.com/cps41



Technical Information TI00079C

#### **Orbipore CPS91D**

pH electrode with open aperture for media with high dirt load



Technical Information TI00375C

#### Orbisint CPS12D / CPS12

- ORP sensor for process technology
- Product Configurator on the product page: www.endress.com/cps12d or www.endress.com/cps12



Technical Information TI00367C

#### Ceraliquid CPS42D / CPS42

- ORP electrode with ceramic junction and KCl liquid electrolyte
- Product Configurator on the product page: www.endress.com/cps42d or www.endress.com/cps42



Technical Information TI00373C

#### Memosens CPS16D

- Combined pH/ORP sensor for process technology
- With dirt-repellent PTFE diaphragm
- With Memosens technology
- Product Configurator on the product page: www.endress.com/cps16D



Technical Information TI00503C

#### Memosens CPS96D

- Combined pH/ORP sensor for chemical processes
- With poison-resistant reference with ion trap
- With Memosens technology
- Product Configurator on the product page: www.endress.com/cps96d



Technical Information TI00507C

#### Oxymax COS22D / COS22

- Sterilizable sensor for dissolved oxygen
- With Memosens technology or as an analog sensor
- Product Configurator on the product page: www.endress.com/cos22d or www.endress.com/cos22



Technical Information TI00446C

#### Memosens COS81D

- Sterilizable, optical sensor for dissolved oxygen
- With Memosens technology
- Product Configurator on the product page: www.endress.com/cos81d



Technical Information TI01201C

#### Measuring cable

#### Memosens data cable CYK10

- For digital sensors with Memosens technology
- Product Configurator on the product page: www.endress.com/cyk10



Technical Information TI00118C

#### Memosens data cable CYK11

- Extension cable for digital sensors with Memosens protocol
- Product Configurator on the product page: www.endress.com/cyk11



Technical Information TI00118C

#### Measuring cable CPK9

- Terminated measuring cable for connecting analog sensors with TOP68 plug-in head
- Selection in accordance with product structure
- Ordering information: Endress+Hauser sales office or www.endress.com.

#### Measuring cable CPK12

- Terminated measuring cable for connecting analog ISFET sensors with TOP68 plug-in head
- Selection in accordance with product structure
- Ordering information: Endress+Hauser sales office or www.endress.com

#### KCl supply vessel

#### Electrolyte vessel CPY7B

- Storage container for KCl electrolyte, 200 ml
- Product Configurator on the product page: www.endress.com/cpy7b



Operating Instructions BA00128C

#### Cleaning

#### Chemoclean CPR31

- Spray system to clean pH, ORP and temperature sensors
- Spray head and PVDF check valve, EPDM or VITON O-rings, EPDM hose, reinforced
- Cleaner up to 6 bar (87 psi) absolute, maximum 30 °C (86 °F)
- Order according to product order structure



Operating Instructions BA00201C



