Technical Information TI093T/02/en No. 71108018

RTD Thermometer omnigrad TST90

Process thermometer - Building automation Ø 6 mm M.I. replaceable inset Straight and Reduced Tip - Matched pairs









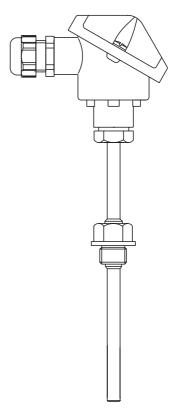












Description

TST90 RTD thermometer assembly includes a replaceable single Pt100 inset in mineral insulated cable, a terminal head and a thermowell.

The inset is equipped with special matched Pt100 for thermal energy measurement.

The terminal head can be selected from a wide choice of standard items (see the Order key or the TA20 Technical Information for more details).

The thermowell can be delivered with a reduced tip for fast response time. TST90 is always delivered in matched pairs.

Application

Typical application can be found in heat exchangers for inlet and outlet differential temperature measurement.

The thermal energy can be calculated knowing ΔT between inlet and outlet, flowrate and other parameters.





Technical data

Mineral insulated replaceable inset

sensing length = 25 mm

Version: TET90

Sensing element: Platinum resistance, 1 Pt100 Ω at 0°C, thinfilm type Tolerances: matched pairs, ± 0.05 K (0 \pm 120°C) or ± 0.1 K (-40 \pm 0°)

Wiring: 2 or 4 wire connections

Insulation resistance: $\geq 100 \text{ M}\Omega$, test voltage 250 V at ambient temperature

Electrical connections: terminal block

Stem: mineral insulated cable (MgO)

Sheath: AISI 316L/W.1.4404

Standard diameter: 6 mm straight tip type or 3x50 reduced tip type

Operating temperature: -50 ... +200 °C

Response time values: according to IEC751 in moving water at 0.4 m/s

 $T_{50} = 24 \text{ s}$; $T_{90} = 72 \text{ s}$ (straight tip) $T_{50} = 7.5 \text{ s}$; $T_{90} = 20.5 \text{ s}$ (reduced tip)

Internal resistance: for 2 wire electrical connection compensation 0.06 Ω /m for each single conductor (straight tip)

0.12 Ω /m for each single conductor (straight tip)

Replacement: inset length IL is calculated as follows

IL = L + 155 mm

Protecting tube

Version: TA10 thermowell

Standard diameter: 9x7 mm

Reduced tip: see drawing next page Standard material: AISI 316Ti/W.1.4404

Connection to head: M24 x 1.5 Process connection: G 1/2" - M

Max. operat. condition: 50 bar @ 20°C; 1 bar @ 400°C

Terminal head

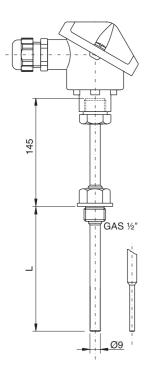
Version, protection class and electrical connection: refer to order key

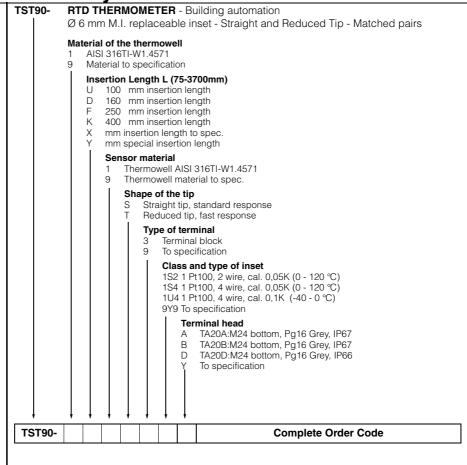
Order key

- For inset replacement see Technical data
- Technical data

 Accuracy statement is referred to the replaceable inset only as defined by IEC 751 without any protecting thermowell which may introduce thermal drift due to process connection heat dissipation in conjuction to short immersion lengths.

 For a correct temperature measurement the thermowell immersion length must be 20 times its diameter. Shorter immersion lengths can be supplied but the thermometer requires an external (process connection, neck and connection head) thermal insulation.





Endress+Hauser 3

S upplementary Documentation

• Technical Information TET90 Ø6 mm M.I. Inset

• Technical Information TA20 terminal heads

(TI 225T/02/en) (TI 072T/02/en)

> Endress+Hauser Gmbh+Co. Instruments International P.O. Box 2222 D-79574 Weil am Rhein Germany

Tel. (07621) 975-02 Tx 773926 Fax (07621) 975 345 http://www.endress.com info@ii.endress.com

